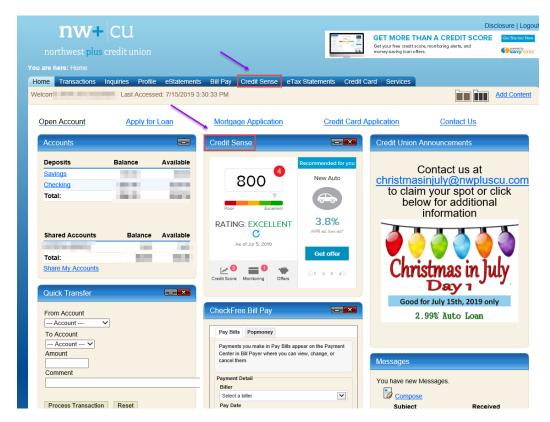
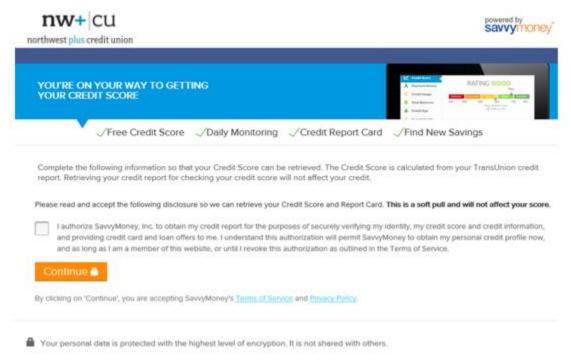


#### **Credit Sense via Personal Branch**

Credit Sense can only be accessed through Personal Branch or through our Mobile App, not directly through our partner SavvyMoney. To access Credit Sense through Personal Branch users can click on the Credit Sense tab, or the Services Tab and then by clicking on Credit Sense, or by simply clicking on the Credit Sense widget that will appear in the main section.

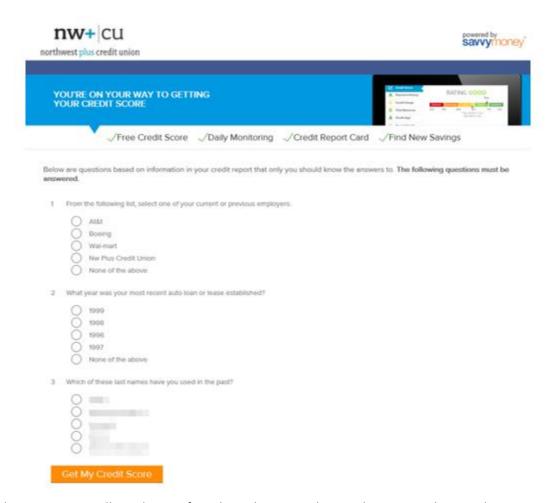


First time users to Credit Sense will first be taken to the enrollment screen where they will be required to accept SavvyMoney's Terms of Service and answer questions based on information in their credit report in order to Continue.

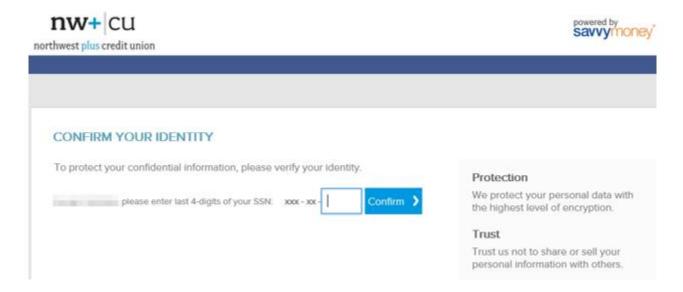


Last Updated 7/15/2019 Page **1** of **8** 



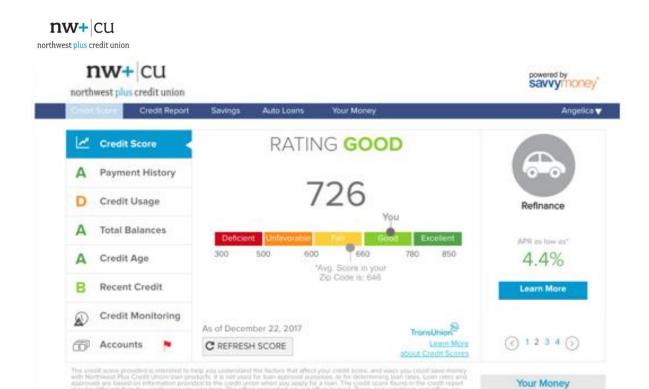


Current Credit Sense users will need to confirm their identity each time they access their credit score.



**Sample Screenshots of Credit Sense** 

Last Updated 7/15/2019 Page **2** of **8** 



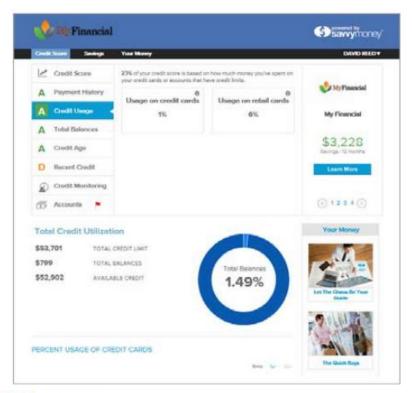
## Report Card - Payment History



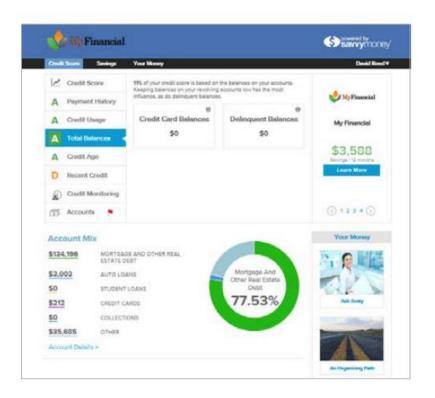
Last Updated 7/15/2019 Page **3** of **8** 



#### Report Card - Credit Usage



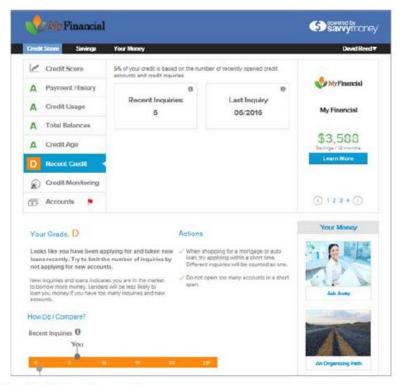
#### Report Card - Total Balances



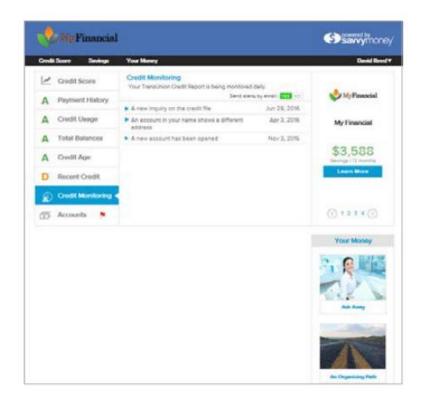
Last Updated 7/15/2019 Page **4** of **8** 



#### Report Card - Recent Credit



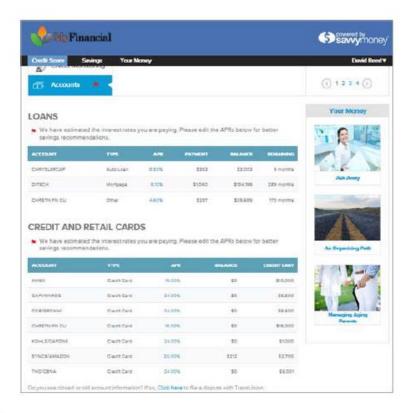
# Report Card - Credit Monitoring



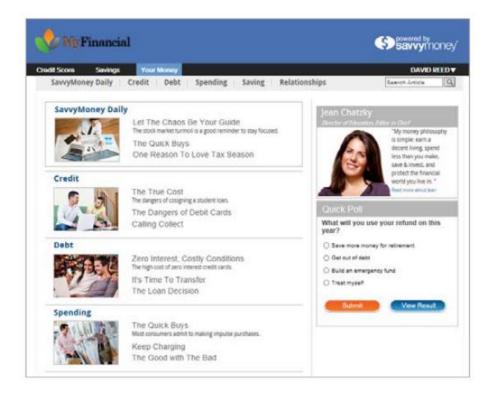
Last Updated 7/15/2019 Page **5** of **8** 



### Report Card - Accounts



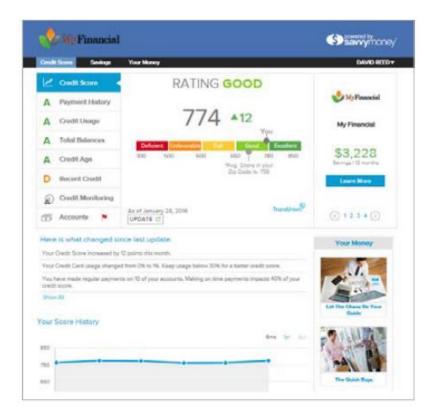
#### Financial Education



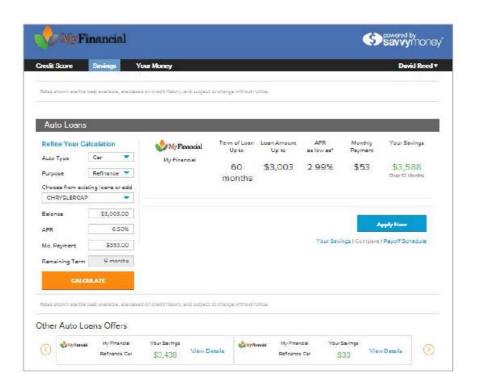
Last Updated 7/15/2019 Page **6** of **8** 



## Report Card - Offers



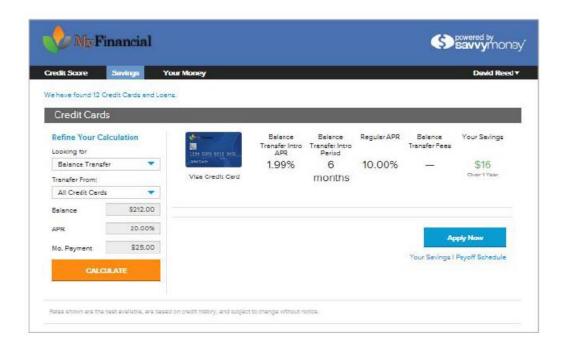
#### Offers - Auto Loan



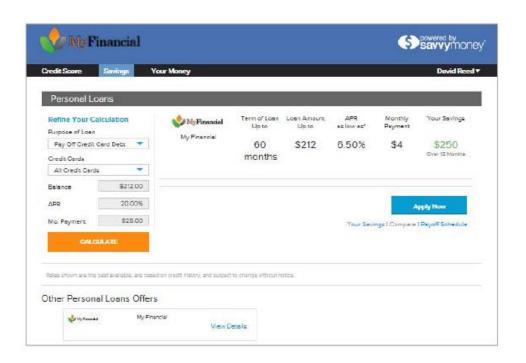
Last Updated 7/15/2019 Page **7** of **8** 



#### Offers - Credit Card



#### Offers - Personal Loan



Last Updated 7/15/2019 Page **8** of **8**